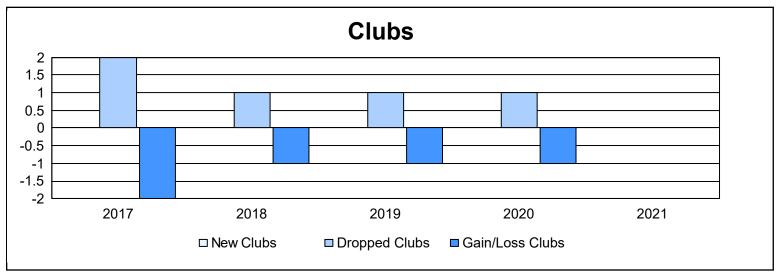
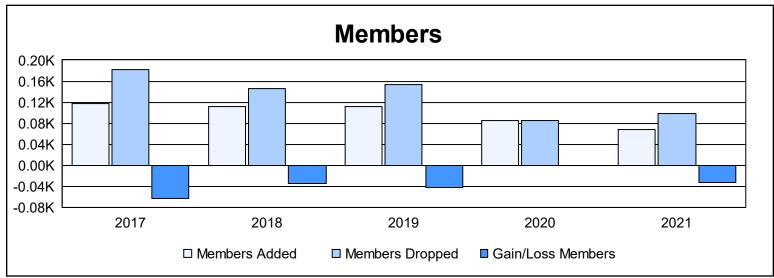
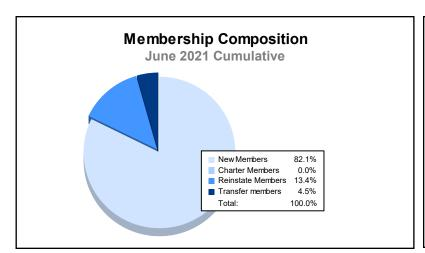
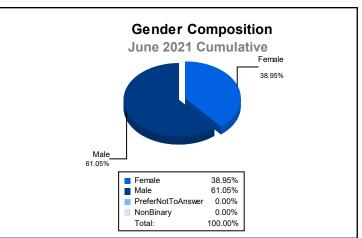
District 45 As of June 2021 Cumulative

Year	New Clubs	Dropped Clubs	Gain/ Loss Clubs	New Members	Charter Members	Reinstate Members	Transfer Members	Total Member Added	Total Members Dropped	Gain/ Loss Members
2016-2017	0	2	-2	104	0	10	3	117	181	-64
2017-2018	0	1	-1	97	0	9	6	112	146	-34
2018-2019	0	1	-1	94	0	9	8	111	153	-42
2019-2020	0	1	-1	67	3	14	1	85	85	0
2020-2021	0	0	0	55	0	9	3	67	99	-32
Average	0	1	-1	83	1	10	4	98	133	-34









MBR0065 Page 2 of 2 8/17/2021 9:41:02AM